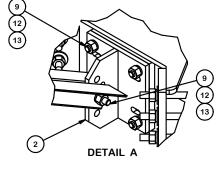
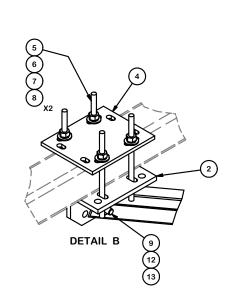


			PARTS LIST			
ITEM	QTY	PART NO.	PART DESCRIPTION	LENGTH	UNIT WT.	NET WT.
1	4	X-162290	QUAD BRACKET		54.48	217.94
2	8	X-TBW	T-BRACKET WELDMENT		13.60	108.80
3	8	X-253993	PLATFORM REINFORCEMENT KIT ANGLE	52 25/32 in	14.33	114.65
4	4	SCX4	CROSSOVER PLATE	8 1/2 in	6.02	24.09
5	16	G12R-10	1/2" x 10" GALV. THREADED ROD		0.59	9.37
6	32	G12FW	1/2" HDG USS FLATWASHER	3/32 in	0.03	1.09
7	32	G12LW	1/2" HDG LOCKWASHER	1/8 in	0.01	0.44
8	32	G12NUT	1/2" HDG HEAVY 2H HEX NUT		0.07	2.29
9	24	A582114	5/8" x 2-1/4" HDG A325 HEX BOLT	2 1/4 in	0.31	7.50
10	12	G58R-24	5/8" x 24" THREADED ROD (HDG.)		2.09	25.09
10	12	G58R-48	5/8" x 48" THREADED ROD (HDG.)		4.18	50.18
11	24	G58FW	5/8" HDG USS FLATWASHER	1/8 in	0.07	1.69
12	48	G58LW	5/8" HDG LOCKWASHER		0.03	1.25
13	48	G58NUT	5/8" HDG HEAVY 2H HEX NUT		0.13	6.23
		<u> </u>	<u> </u>		TOTAL WT. #	604.39





С	CHANGED X-253992 TO X-TBW		CE	9/19/2018	
В	CHANGED G12065 TO G12R-10 AND UPDATED HARDWARE		MS	12/18/2015	
Α	CHANGED ALL 5/8" BOLTS TO A582114		CEK	10/1/2015	
REV	DESCRIPTION OF REVISIONS	CPD	BY	DATE	
	REVISION HISTORY				

## **TOLERANCE NOTES**

TOLERANCES ON DIMENSIONS, UNLESS OTHERWISE NOTED ARE: SAWED, SHEARED AND GAS CUT EDGES (\$ 0.030") - NO CONING OF HOLES LASER CUT EDGES AND HOLES (\$ 0.030") - NO CONING OF HOLES BENDS ARE ± 1/2 DEGREE

ALL OTHER MACHINING (± 0.030") ALL OTHER ASSEMBLY (± 0.060")

PROPRIETARY NOTE:
THE DATA AND TECHNIQUES CONTAINED IN THIS DRAWING ARE PROPRIETARY INFORMATION OF VALIMONT
INDUSTRIES AND CONDIDERED A TRADE SECRET. ANY USE OR DISCLOSURE WITHOUT THE CONSENT OF
VALMONT INDUSTRIES IS STRICTLY PROHIBITED.

## DESCRIPTION

PLATFROM REINFORCEMENT ON A 12" TO 60" POLE 4' 6" ANGLE

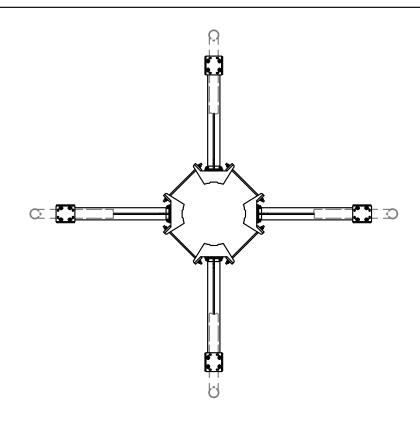


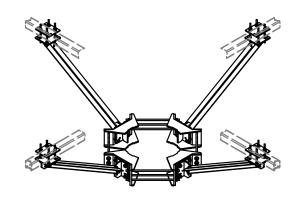
Engineering Support Team: 1-888-753-7446

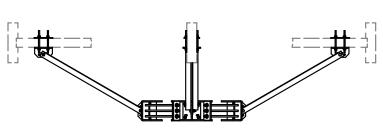
A valmont Town

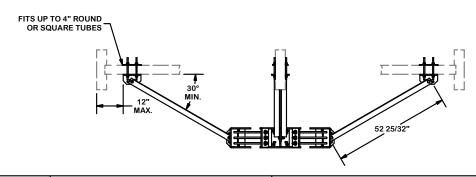
Locations: New York, NY Atlanta, GA Los Angeles, CA Plymouth, IN Salem, OR Dallas, TX

CPD NO.		0.	DRAWN BY	ENG. APPROVAL	PART NO.	
			CEK 1/22/2015		PQ-1245	-  o ₃
Ī	CLASS	SUB	DRAWING USAGE	CHECKED BY	DWG. NO.	ᄪᇛ
	81	01	CUSTOMER	BMC 1/6/2016	PQ-1245	2









С	CHANGED X-253992 TO X-TBW		CE	9/19/2018	
В	CHANGED G12065 TO G12R-10 AND UPDATED HARDWARE		MS	12/18/2015	
Α	CHANGED ALL 5/8" BOLTS TO A582114		CEK	10/1/2015	
REV	DESCRIPTION OF REVISIONS	CPD	BY	DATE	
REVISION HISTORY					

**TOLERANCE NOTES** 

TOLERANCES ON DIMENSIONS, UNLESS OTHERWISE NOTED ARE: SAWED, SHEARED AND GAS CUT EDGES (\$ 0,030") DRILLED AND GAS CUT HOLES (\$ 0,030") - NO CONING OF HOLES LASER CUT EDGES AND HOLES (\$ 0,010") - NO CONING OF HOLES

BENDS ARE ± 1/2 DEGREE

ALL OTHER MACHINING (± 0.030") ALL OTHER ASSEMBLY (± 0.060")

PROPRIETARY NOTE:
THE DATA AND TECHNIQUES CONTAINED IN THIS DRAWING ARE PROPRIETARY INFORMATION OF VALMONT
INDUSTRIES AND CONSIDERED A TRADE SECRET. ANY USE OR DISCLOSURE WITHOUT THE CONSENT OF
VALMONT INDUSTRIES IS STRICTLY PROHIBITED.

DESCRIPTION PLATFROM REINFORCEMENT ON A 12" TO 60" POLE 4' 6" ANGLE

A valmont Town

Engineering Atlanta, GA
Support Team: Los Angeles, CA
1-888-753-7446
Salem, OR
Dallas, TX

					-	
CPD NO.		0.	DRAWN BY	ENG. APPROVAL	PART NO.	2
			CEK 1/22/2015		PQ-1245	0 }
Ī	CLASS	SUB	DRAWING USAGE	CHECKED BY	DWG. NO.	ᄪᇛ
	81	01	CUSTOMER	BMC 1/6/2016	PQ-1245	2